

Investor Presentation

March 3, 2015

DISCLAIMER



Safe Harbor Statement

This presentation contains "forward-looking statements" within the meaning of Section 27A of the Securities Act of 1933 and Section 21E of the Securities Exchange Act of 1934 that are based on management's beliefs and assumptions and on information currently available to management. Most forward-looking statements contain words that identify them as forward-looking, such as "anticipates," "believes," "continues," "could," "seeks," "estimates," "expects," "intends," "may," "plans," "potential," "predicts," "projects," "should," "will," "would" or similar expressions and the negatives of those terms that relate to future events. Forward-looking statements involve known and unknown risks, uncertainties and other factors that may cause Gogo's actual results, performance or achievements to be materially different from any projected results, performance or achievements expressed or implied by the forward-looking statements. Forward-looking statements represent the beliefs and assumptions of Gogo only as of the date of this presentation and Gogo undertakes no obligation to update or revise publicly any such forward-looking statements, whether as a result of new information, future events or otherwise. As such, Gogo's future results may vary from any expectations or goals expressed in, or implied by, the forward-looking statements included in this presentation, possibly to a material degree.

Gogo cannot assure you that the assumptions made in preparing any of the forward-looking statements will prove accurate or that any long-term financial or operational goals and targets will be realized. In particular, the availability and performance of certain technology solutions yet to be implemented by the Company set forth in this presentation represent aspirational long-term goals based on current expectations. For a discussion of some of the important factors that could cause Gogo's results to differ materially from those expressed in, or implied by, the forward-looking statements included in this presentation, investors should refer to the disclosure contained under the headings "Risk Factors" and "Cautionary Note Regarding Forward-Looking Statements" in the Company's Annual Report on Form 10-K filed with the SEC on February 27, 2015.

Note to Certain Operating and Financial Data

In addition to disclosing financial results that are determined in accordance with U.S. generally accepted accounting principles ("GAAP"), Gogo also discloses in this presentation certain non-GAAP financial information, including Adjusted EBITDA and Cash CapEx. These financial measures are not recognized measures under GAAP and are not intended to be, and should not be, considered in isolation or as a substitute for, or superior to, the financial information prepared and presented in accordance with GAAP. In addition, this presentation contains various customer metrics and operating data, including numbers of aircraft or units online, that are based on internal company data, as well as information relating to the commercial and business aviation market, and our position within those markets. While management believes such information and data are reliable, they have not been verified by an independent source and there are inherent challenges and limitations involved in compiling data across various geographies and from various sources.



LARGE GROWTH OPPORTUNITY

LEADING POSITION

EXPERIENCE & SCALE

HIGH BARRIERS TO ENTRY

ATTRACTIVE ECONOMICS



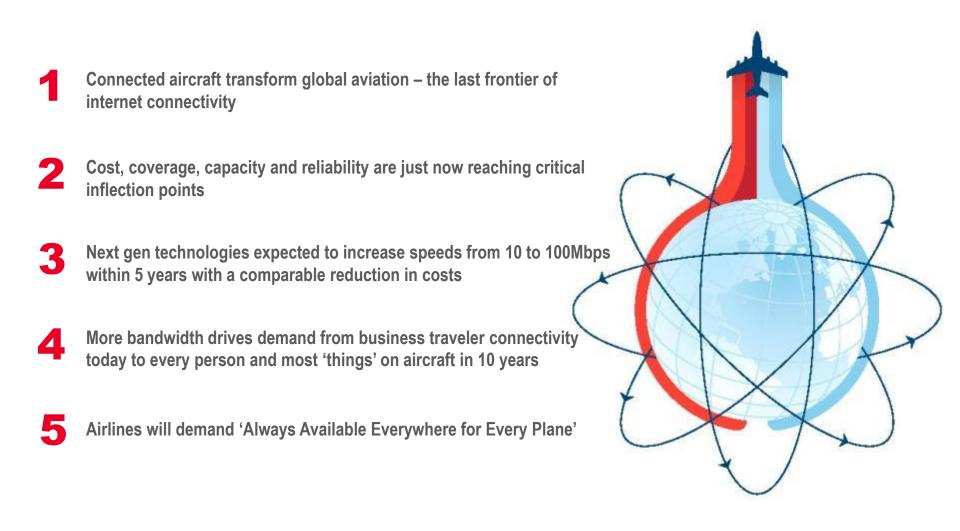


MARKET & COMPANY OVERVIEW



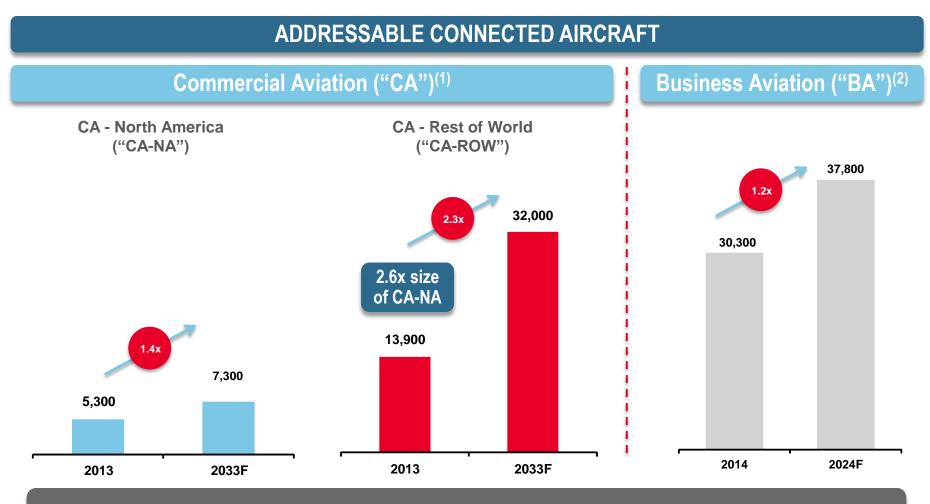
AVIATION INTERNET TRENDS





A LARGE AND GROWING GLOBAL CONNECTED AVIATION MARKET





The connected aircraft industry is worth up to \$30 billion

(1) Source: Boeing Current Market Outlook 2014 - 2033, excludes: cargo aircraft.

(2) Source: JetNet iQ Report Q4 2014; General Aviation Manufacturers Association 2014 Statistical Databook, excludes Rest of World turbo props.

©2015 Gogo Inc. and Affiliates. Proprietary & Confidential.

GOGO'S IMPRESSIVE SCALE AND REACH



Largest Market Share in CA-NA	Largest Market S	Share in BA	Untapped CA-ROW market			
	Broadband	Narrowband	N	orth America	Rest of World	
	- 070/ of broadband	eirereft	Total Aircraft ⁽²⁾	~5,300	~13,900	
• 69% of connected aircraft	87% of broadband63% of Iridium sate	Not Awarded ⁽³⁾	24%	80%		
2,098 524 269 152 Global Eagle Thales/LiveTV Panasonic	2,797 400 ViaSat	5,339 3,136		24%	80%	

#1 Global in-flight connectivity provider Leader in North America and expanding internationally

Note: Data based on management estimates, trade publications and other public sources as of 12/31/2014

(1) Gogo satellite business aircraft includes 5,377 aircraft online comprised of 5,339 Iridium equipped aircraft and 38 SwiftBroadband equipped aircraft as of 12/31/14

(2) Based on Boeing Current Market Outlook 2014-2033

(3) Based on management estimates as of 12/31/2014

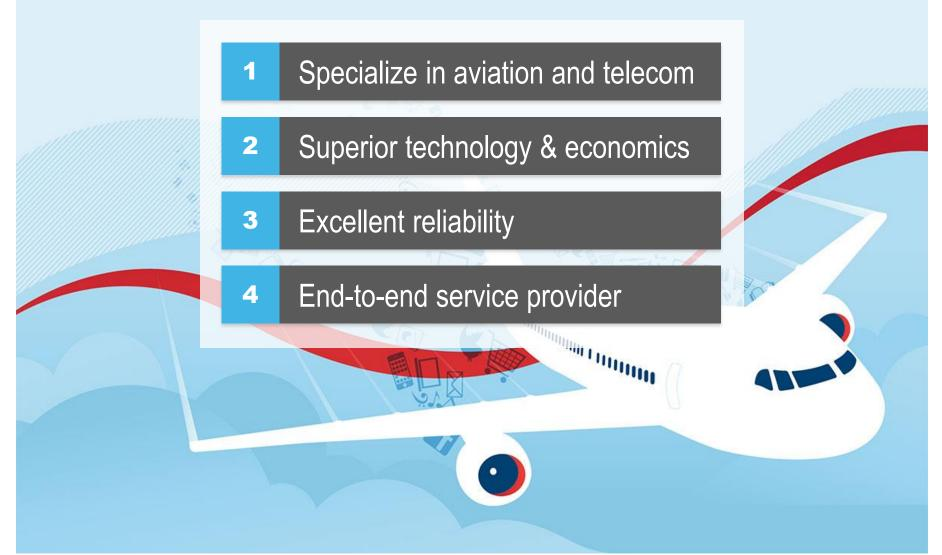
©2015 Gogo Inc. and Affiliates. Proprietary & Confidential.

LONG-TERM PARTNERSHIPS WITH OUR MAJOR AVIATION PARTNERS





WHY WE WIN



WE SPECIALIZE IN AIRCRAFT AND HAVE A TRACK RECORD OF INNOVATION





EXPERTISE IN INTERNET, AVIATION AND TELECOM

GOGO'S TECHNOLOGY <u>AGAIN</u> DISRUPTS THE GLOBAL AVIATION INDUSTRY









ATG-4: North America coverage

- 10 Mbps regional solution, North America coverage
- Proprietary solution enabling overnight installs
- ✓ Years of experience delivering broadband service
- Gogo is the only ATG solution provider: network, equipment, service

2Ku: Global coverage

- ✓ 70 Mbps at launch, 100 Mbps when spot beam Ku-band satellites are launched
- Low cost producer estimated half the bandwidth cost compared to other satellite solutions
- Most complete global coverage
- Half the height of traditional antenna lower drag, fuel savings
- Leverages Gogo's existing Ku-band network and future high throughput Ku satellites

LARGEST TECHNOLOGY PORTFOLIO



- Broadest suite of technologies and full fleet connectivity solutions
- Proprietary 2Ku technology: higher peak speed (70-100 Mbps) than competitors at half the bandwidth cost
- ATG / ATG-4: fastest deployment time (overnight) and lightest equipment

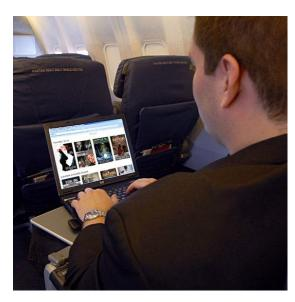
Technology	Region	Peak Speed	Key Attributes	gogo	Panasonic	Global Eagle	onair	ViaSat	
Iridium	Global	2.4 Kbps	- Low data speeds	\checkmark					
Swift Broadband	Global	432 Kbps	- Low data speeds	\checkmark	\checkmark		\checkmark		
ATG / ATG-4	Regional	3.1 / 9.8 Mbps	- Overnight install - Suits all aircraft types - Lower latency vs. satellite	✓					
2Ku	Global	70-100 Mbps	 2x spectrally efficient vs. Ku / Ka band Lower profile radome More robust and reliable 	Expected 2015 Launch					
Ku Band	Global	50 Mbps	- Global coverage - Multiple suppliers	√	✓	✓			
Ka Band	Global	50 Mbps	- Spot beam technology - Next Generation	Expected 2015 Launch			Expected 2015 Launch	∀ (Regi	onal)



70+ million sessions

7,800+ flights per day

98% + ATG End-to-End System Availability







THE MOST COMPLETE END-TO-END AVIATION SERVICE PROVIDER



Passenger Services

 Connectivity and wireless entertainment services across a range of passenger devices

Airline / Owner / Operator Services

- Dedicated customer support services
- Network monitoring and bandwidth management

Equipment and Equipment Related Services

- Airborne equipment for ATG and satellite
- Certification, installation, maintenance, etc.

Operations-Oriented Communications Services

 Operations-focused connectivity services for airlines and crew

Global Network Solutions

- ATG / ATG-4 for North America
- 2Ku / Ku / Ka for global satellite service

RECENT WINS



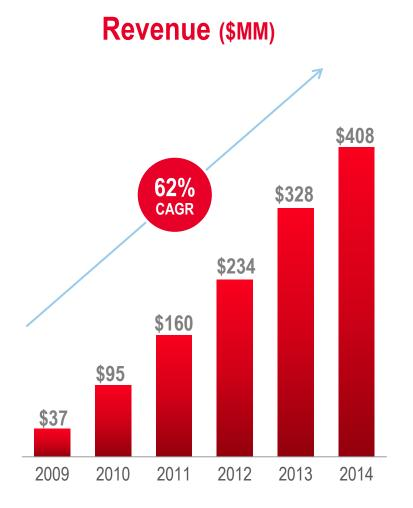
Delta Airlines 2Ku Award	 2Ku award for 250 existing domestic plus new international aircraft⁽¹⁾ Next generation ATG launch partner Contract extension
AA and United Regional Jets	 American Airlines selected Gogo to provide in-flight connectivity on nearly 250 regional jet aircraft⁽¹⁾ United Airlines selected Gogo to provide in-flight connectivity on more than 200 regional jet aircraft and agreed to a 2Ku trial on 5 United Airlines PS fleet aircraft⁽¹⁾
Virgin Atlantic and Vietnam Airlines Awards	 Partnered with Virgin Atlantic to offer 2Ku in-flight connectivity services on Virgin's existing fleet of aircraft Vietnam Airlines selected Gogo to provide in-flight connectivity services for a majority of its fleet of Boeing 787 and Airbus A350 aircraft⁽¹⁾
Gogo Vision & Text & Talk partnerships	 Alaska Airlines launched 'Alaska Beyond Entertainment,' its branded version of Gogo Vision technology In August 2014 Delta launched 'Delta Studio' powered by Gogo Vision In September 2014 T-Mobile launched text messaging in-flight
Announced Record Financial Results	 Record revenue of \$408 million, up 24% over 2013 Record combined CA-NA & BA segment profit of \$89 million, up 80% year-over- year representing a 22% margin More than 1,000 commercial aircraft awarded but not yet installed as of December 31, 2014



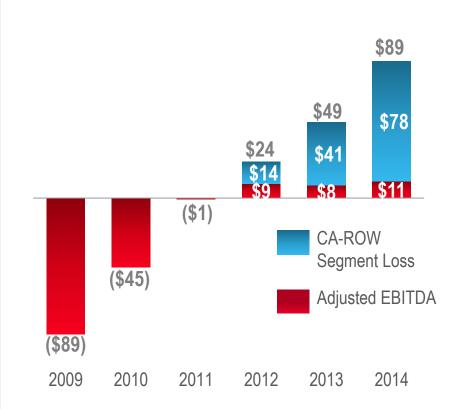
FINANCIALS





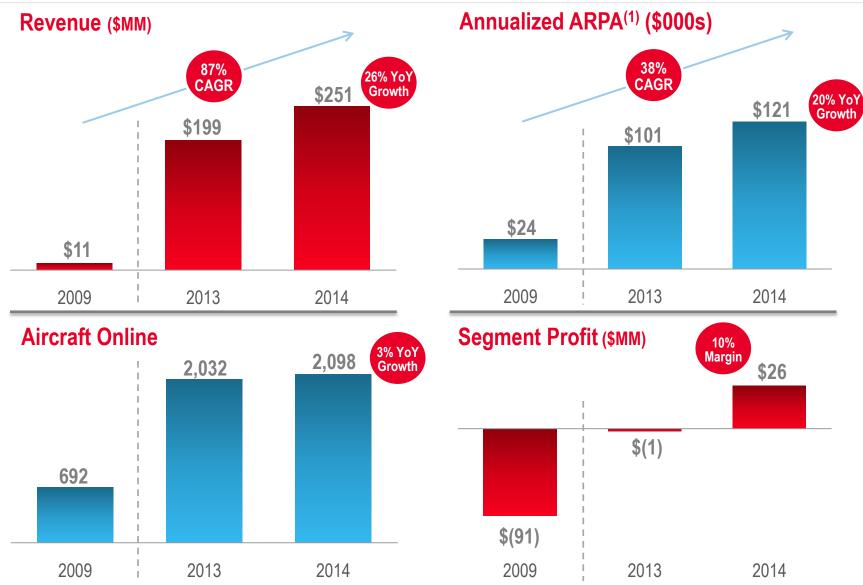


Adjusted EBITDA (1) (\$MM)



Note: Minor differences exist due to rounding (1) Please see reconciliation of Adjusted EBITDA in appendix ©2015 Gogo Inc. and Affiliates. Proprietary & Confidential.

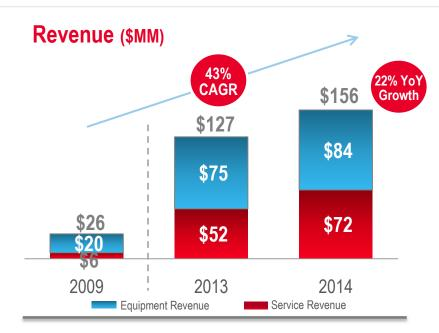
CA - NORTH AMERICA: AIRCRAFT ONLINE, ARPA GROWTH, AND

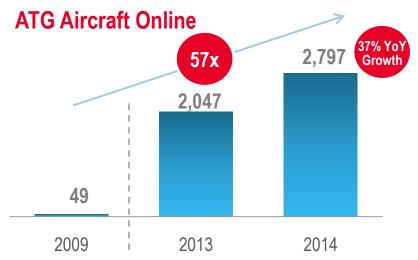


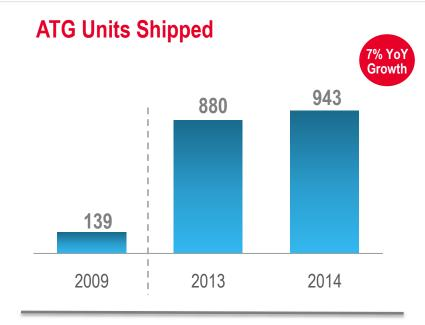
Note: Minor differences exist due to rounding

(1) We define ARPA as the aggregate service revenue for the annual period divided by the number of aircraft online during that period ©2015 Gogo Inc. and Affiliates. Proprietary & Confidential.

BA: HIGH-MARGIN SERVICE REVENUE DRIVES SEGMENT PROFITABILITY AND CASH FLOW

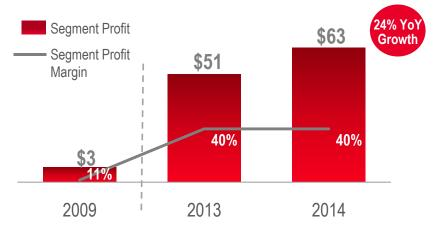






gogo

Segment Profit (\$MM)

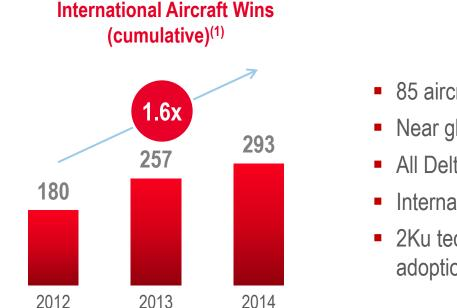


Note: Minor differences exist due to rounding. ©2015 Gogo Inc. and Affiliates. Proprietary & Confidential.

19

CA - REST OF WORLD: INVESTMENT POSITIONS GOGO FOR FUTURE GROWTH





CA-ROW Segment Loss (\$MM)



Operationalizing International

- 85 aircraft online
- Near global Ku-band satellite network
- All Delta & Japan Airline STCs obtained
- International service operationalized
- 2Ku technology selected by 6 airlines for trial or adoption

International Partners

📥 DELTA

virgin atlantic

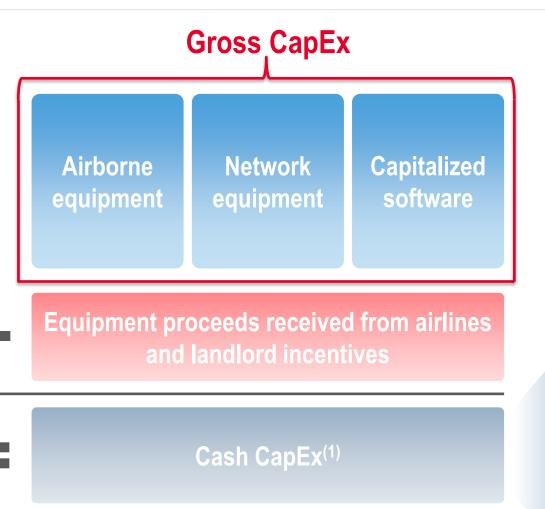


Wetnam Airlines

(1) Figures reflect aircraft under non-binding agreements
 (2) Letter of Intent

©2015 Gogo Inc. and Affiliates. Proprietary & Confidential.

NORMALIZED CAPEX MODEL



Over the past two years, Gogo's Cash CapEx has been stable at ~\$100 million

GOGO - A COMPELLING INVESTMENT OPPORTUNITY



Gogo is a leading *aero communications service provider* for the *global aviation* industry





Q&A





APPENDIX



ADJUSTED EBITDA RECONCILIATION (\$MM)

	2009	2010	2011	2012	2013	2014
Net Income	(142)	(140)	(18)	(96)	(146)	(85)
Interest Income	(0)	(0)	(0)	(0)	(0)	(0)
Interest Expense	30	-	1	9	29	33
Income Tax Provision	-	3	1	1	1	1
Depreciation & Amortization	22	31	33	37	56	64
EBITDA	(91)	(106)	16	(49)	(60)	14
Fair Value Derivative Adjustments	-	33	(59)	(10)	36	-
Class A and Class B Senior Convertible Preferred Stock Return	-	18	31	52	29	_
Accretion of Preferred Stock	-	9	10	10	5	-
Stock-based Compensation Expense	1	2	2	4	6	10
Loss on Extinguishment of Debt	2	-	-	-	-	-
Write Off of Deferred Equity Financing Costs	_	-	-	5	-	_
Amortization of Deferred Airborne Lease Incentives	-	(1)	(1)	(4)	(8)	(13)
Adjusted EBITDA	(89)	(45)	(1)	9	8	11

CASH CAPEX RECONCILIATION (\$MM)

	2009	2010	2011	2012	2013	2014
Purchases of Property and Equipment	(69)	(33)	(33)	(67)	(105)	(132)
Acquisition of Intangible Assets (Capitalized Software)	(8)	(7)	(10)	(12)	(16)	(17)
Gross CapEx	(77)	(40)	(43)	(79)	(121)	(150)
Change in Deferred Airborne Lease Incentives	_	9	11	18	9	30
Amortization of Deferred Airborne Lease Incentives	-	1	1	4	8	13
Landlord Incentives	-	-	-	-	-	10
Cash CapEx	(77)	(30)	(31)	(58)	(104)	(98)

LEADER WITH ESTABLISHED TRACK RECORD

